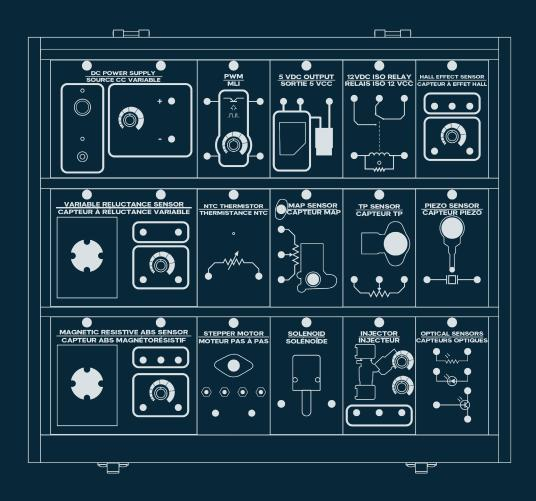


Drivability electronics Moduponent™ kit







The ConsuLab MD-4000-23 is a versatile and adaptable electrical/electronic training series that allows students to build electronic circuits.

EDUCATIONAL ADVANTAGES

- Can be used for teaching basic Ohm's law or circuits used in driveability systems
- Self-contained unit has a protected built-in adjustable power supply and holds up to 16 different Moduponents®
- Includes 15 different Moduponents® from the entire MD-4000 series
- Uses industry standard schematic symbols
- Can assist you in the instruction of many tasks in area A6 and others of the ASE Education Foundation (NATEF)
- Operation manual included

FEATURES

- Protected with removable metal cover
- Adjustable and protected power supply (2-14VDC)
- Moduponent® attachment rails allow up to 16 individual Moduponents®

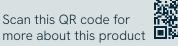
LIST OF INCLUDED MODUPONENTS®

CL-1011A_52958	Desktop Moduponent® Case
CL-1012-03_52320	Set of 26 jumper leads
MD-4000_53061	DC Power Supply
MD-4001_53074	Pulse Width Modulator
MD-4002_53095	5V Output (Regulator)
MD-4040_53068	12VDC 5-pin ISO Relay
MD-4050_53072	Variable Reluctance Sensor
MD-4051_53071	Hall Effect Sensor
MD-4052_53067	ECT thermistor
MD-4053_53085	MAP sensor
MD-4054_53082	TP Sensor
MD-4055_53079	Piezo Knock Sensor
MD-4057_53132	Magnetic Resistive (2-wire ABS) Sensor
MD-4112_53083	Stepper Motor
MD-4114_53134	Solenoid
MD-4120_53133	Injector
MD-4141_53076	Optical sensors (3)
	CL-1012-03_52320 MD-4000_53061 MD-4001_53074 MD-4002_53095 MD-4040_53068 MD-4050_53072 MD-4051_53071 MD-4052_53067 MD-4053_53085 MD-4054_53082 MD-4055_53079 MD-4057_53132 MD-4112_53083 MD-4114_53134 MD-4120_53133

TECHNICAL INFORMATION

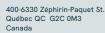
Dimensions: 22 x 20 x 10 in (55.8 x 50.8 x 25.4 cm)

Weight: 33 lb (15 kg)









Toll-free: +1 (800) 567-0791 U.S.A.: +1 (810) 222-4525 Canada: +1 (418) 688-9067 Fax: +1 (418) 843-3444

